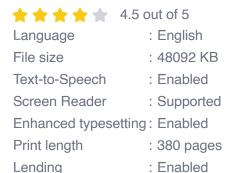
Homemade Hand Sanitizers, Disinfectants, Air Purifiers, and More: A Comprehensive Guide to Creating Your Own Cleaning Products



The Natural Cleaning Handbook: Homemade Hand Sanitizers, Disinfectants, Air Purifiers, and More

by Natalie Wise





In today's world, it's more important than ever to keep our homes clean and disinfected. But did you know that you can make your own cleaning products at home using simple ingredients? Not only is this a great way to save money, but it's also a great way to reduce your exposure to harsh chemicals.

In this guide, we'll show you how to make a variety of homemade cleaning products, including hand sanitizers, disinfectants, air purifiers, and more. We'll also provide you with tips on how to use these products safely and effectively.

Homemade Hand Sanitizers

Hand sanitizers are a great way to keep your hands clean when you're on the go. But commercial hand sanitizers can be expensive and contain harsh chemicals.

Here's a recipe for a homemade hand sanitizer that is both effective and gentle on your skin:

- 1/2 cup rubbing alcohol
- 1/4 cup aloe vera gel
- 10 drops of essential oil (optional)

Simply combine all of the ingredients in a small spray bottle and shake well. You can use this hand sanitizer to clean your hands anytime, anywhere.

Homemade Disinfectants

Disinfectants are used to kill bacteria and viruses on surfaces. Commercial disinfectants can be harsh and expensive.

Here's a recipe for a homemade disinfectant that is both effective and affordable:

- 1 cup white vinegar
- 1 cup water
- 10 drops of essential oil (optional)

Simply combine all of the ingredients in a spray bottle and shake well. You can use this disinfectant to clean surfaces in your home, office, or car.

Homemade Air Purifiers

Air purifiers help to remove pollutants from the air, making it healthier to breathe. Commercial air purifiers can be expensive and require regular maintenance.

Here's a recipe for a homemade air purifier that is both effective and affordable:

- 1 cup activated charcoal
- 1 cup baking soda
- 1 cup Epsom salt

Simply combine all of the ingredients in a bowl and place it in a central location in your home. The activated charcoal will absorb pollutants from the air, while the baking soda and Epsom salt will help to deodorize the air.

Tips for Using Homemade Cleaning Products Safely

When using homemade cleaning products, it's important to follow these safety tips:

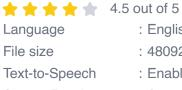
- Always test the product on a small area before using it on a large surface.
- Do not mix different cleaning products together.
- Keep cleaning products out of reach of children and pets.
- Store cleaning products in a cool, dark place.
- Follow the directions on the label carefully.

Making your own cleaning products at home is a great way to save money, reduce your exposure to harsh chemicals, and enjoy a healthier home environment. With the recipes provided in this guide, you can easily create a variety of effective cleaning products that will keep your home clean and disinfected.




The Natural Cleaning Handbook: Homemade Hand Sanitizers, Disinfectants, Air Purifiers, and More

by Natalie Wise




: English : 48092 KB : Enabled Screen Reader : Supported Enhanced typesetting: Enabled Print length : 380 pages Lending : Enabled





Build Your Own 12 Tray Fodder System: Half Pint Homestead Plans and Instructions

Are you ready to take control of your livestock's nutrition and embark on a journey of sustainable farming? Look no further than our Half Pint...



Unleash the Power of Evolutionary Psychology: Embark on a Journey of Human Understanding

Embark on an Evolutionary Adventure: "The Handbook of Evolutionary Psychology Volume Integrations" Prepare yourself for an extraordinary journey...